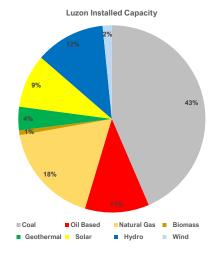
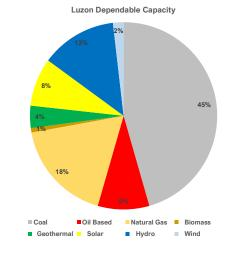
		LUZON				
FUEL TYPE	Capac	ity (MW)	Percent Share (%)			
	Installed	Dependable	Installed	Dependable		
Coal	9,242	8,457	43.5	45.6		
Oil Based	2,354	1,648	11.1	8.9		
Diesel	937	803	4.4	4.3		
Oil Thermal	650	305	3.1	1.6		
Gas Turbine	767	540	3.6	2.9		
Natural Gas	3,731	3,281	17.6	17.7		
Renewable Energy	5,896	5,173	27.8	27.9		
Biomass	175	145	0.8	0.8		
Biomass	167	142	0.8	0.8		
Waste to Energy (WTE)	8	3	0.0	0.0		
Geothermal	865	714	4.1	3.8		
Solar	1,962	1,545	9.2	8.3		
Behind-the-Meter (BTM)	46	44	0.2	0.2		
Ground-Mounted	1,916	1,501	9.0	8.1		
Hydro	2,558	2,432	12.1	13.1		
Impounding Hydro	1,418	1,366	6.7	7.4		
Pumped Hydro	736	720	3.5	3.9		
Run-of-River (ROR)	404	346	1.9	1.9		
Wind	337	337	1.6	1.8		
Onshore Wind	337	337	1.6	1.8		
Off-shore Wind (OSW)	0	0	0.0	0.0		
TOTAL	21,223	18,559	100.0	100.0		
Energy Storage System (ESS)	363	341				
Battery ESS	363	341				
Hybrid ESS	0	0				

LUZON ROOFTOP INSTALLED	Capaci	ty (MW)	Percent Share (%)	
SOLAR PVs (FOR OWN-USE)	Installed	Dependable	Installed	Dependable
Solar	82	68	100.0	100.0
Rooftop Installed Solar PVs	82	68	100.0	100.0

TYPE OF CONNECTION	LUZON				
	Capacity (MW)		Percent Share (%)		
	Installed	Dependable	Installed	Dependable	
Grid Connected	20,216	17,856	95.3	96.2	
Embedded	1,007	703	4.7	3.8	
TOTAL	21,223	18,559	100.0	100.0	
Energy Storage System (ESS)	363	341			
Battery ESS	363	341			
Hybrid ESS	0	0			

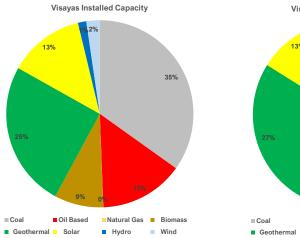


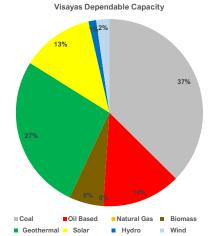


		VISAYAS				
FUEL TYPE	Capac	ity (MW)	Percent Share (%)			
	Installed	Dependable	Installed	Dependable		
Coal	1,346	1,233	34.9	37.4		
Oil Based	561	450	14.5	13.6		
Diesel	550	439	14.3	13.3		
Oil Thermal	11	11	0.3	0.3		
Gas Turbine	0	0	0.0	0.0		
Natural Gas	1	0	0.0	0.0		
Renewable Energy	1,951	1,613	50.6	48.9		
Biomass	326	195	8.4	5.9		
Biomass	326	195	8.4	5.9		
Waste to Energy (WTE)	0	0	0.0	0.0		
Geothermal	975	888	25.3	26.9		
Solar	505	411	13.1	12.5		
Behind-the-Meter (BTM)	0	0	0.0	0.0		
Ground-Mounted	505	411	13.1	12.5		
Hydro	55	44	1.4	1.3		
Impounding Hydro	0	0	0.0	0.0		
Pumped Hydro	0	0	0.0	0.0		
Run-of-River (ROR)	55	44	1.4	1.3		
Wind	90	75	2.3	2.3		
Onshore Wind	90	75	2.3	2.3		
Off-shore Wind (OSW)	0	0	0.0	0.0		
TOTAL	3,860	3,296	100.0	100.0		
Energy Storage System (ESS)	129	122				
Battery ESS	129	122				
Hybrid ESS	0	0				

VISAYAS ROOFTOP INSTALLED	Capaci	ty (MW)	Percent Share (%)	
SOLAR PVs (FOR OWN-USE)	Installed	Dependable	Installed	Dependable
Solar	30	25	100.0	100.0
Rooftop Installed Solar PVs	30	25	100.0	100.0

TYPE OF CONNECTION	VISAYAS				
	Capacity (MW)		Percent Share (%)		
	Installed	Dependable	Installed	Dependable	
Grid Connected	3,726	3,178	96.5	96.4	
Embedded	134	119	3.5	3.6	
TOTAL	3,860	3,296	100.0	100.0	
Energy Storage System (ESS)	129	122			
Battery ESS	129	122			
Hybrid ESS	0	0			

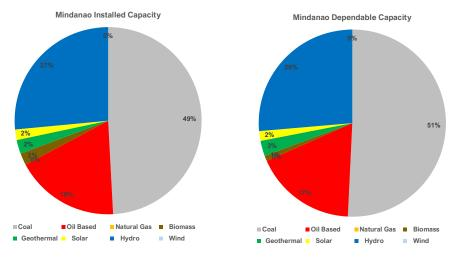




		MINDA		
FUEL TYPE	Capac	ity (MW)	Percent Share (%)	
	Installed	Dependable	Installed	Dependable
Coal	2,268	2,041	49.1	50.8
Oil Based	833	708	18.1	17.6
Diesel	833	708	18.1	17.6
Oil Thermal	0	0	0.0	0.0
Gas Turbine	0	0	0.0	0.0
Natural Gas	0	0	0.0	0.0
Renewable Energy	1,513	1,271	32.8	31.6
Biomass	95	37	2.1	0.9
Biomass	95	37	2.1	0.9
Waste to Energy (WTE)	0	0	0.0	0.0
Geothermal	112	106	2.4	2.6
Solar	84	68	1.8	1.7
Behind-the-Meter (BTM)	0	0	0.0	0.0
Ground-Mounted	84	68	1.8	1.7
Hydro	1,223	1,059	26.5	26.3
Impounding Hydro	747	619	16.2	15.4
Pumped Hydro	0	0	0.0	0.0
Run-of-River (ROR)	476	440	10.3	10.9
Wind	0	0	0.0	0.0
Onshore Wind	0	0	0.0	0.0
Off-shore Wind (OSW)	0	0	0.0	0.0
TOTAL	4,614	4,020	100.0	100.0
Energy Storage System (ESS)	119	116		
Battery ESS	70	67		
Hybrid ESS	49	49		

MINDANAO ROOFTOP INSTALLED	Capaci	ty (MW)	Percent Share (%)	
SOLAR PVs (FOR OWN-USE)	Installed	Dependable	Installed	Dependable
Solar	4	3	100.0	100.0
Rooftop Installed Solar PVs	4	3	100.0	100.0

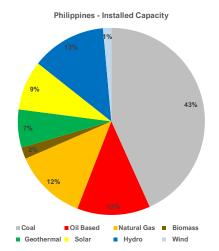
TYPE OF CONNECTION	MINDANAO				
	Capacity (MW)		Percent Share (%)		
	Installed	Dependable	Installed	Dependable	
Grid Connected	3,763	3,291	81.5	81.9	
Embedded	852	729	18.5	18.1	
TOTAL	4,614	4,020	100.0	100.0	
Energy Storage System (ESS)	119	116			
Battery ESS	70	67			
Hybrid ESS	49	49			

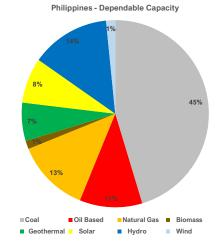


		PHILIP	PINES	
FUEL TYPE	Capac	ity (MW)	Percent Share (%)	
	Installed	Dependable	Installed	Dependable
Coal	12,856	11,731	43.3	45.3
Oil Based	3,748	2,806	12.6	10.8
Diesel	2,320	1,951	7.8	7.5
Oil Thermal	661	316	2.2	1.2
Gas Turbine	767	540	2.6	2.1
Natural Gas	3,732	3,281	12.6	12.7
Renewable Energy	9,361	8,057	31.5	31.1
Biomass	595	378	2.0	1.5
Biomass	587	374	2.0	1.4
Waste to Energy (WTE)	8	3	0.0	0.0
Geothermal	1,952	1,708	6.6	6.6
Solar	2,551	2,025	8.6	7.8
Behind-the-Meter (BTM)	46	44	0.2	0.2
Ground-Mounted	2,505	1,981	8.4	7.7
Hydro	3,836	3,535	12.9	13.7
Impounding Hydro	2,164	1,985	7.3	7.7
Pumped Hydro	736	720	2.5	2.8
Run-of-River (ROR)	936	831	3.2	3.2
Wind	427	412	1.4	1.6
Onshore Wind	427	412	1.4	1.6
Off-shore Wind (OSW)	0	0	0.0	0.0
TOTAL	29,697	25,876	100.0	100.0
Energy Storage System (ESS)	611	579		
Battery ESS	562	530		
Hybrid (Diesel-Battery System)	49	49		

PHILIPPINES ROOFTOP INSTALLED	Capaci	ty (MW)	Percent Share (%)	
SOLAR PVs (FOR OWN-USE)	Installed	Dependable	Installed	Dependable
Solar	116	96	100.0	100.0
Rooftop Installed Solar PVs	116	96	100.0	100.0

		PHILIPPINES				
TYPE OF CONNECTION	Capac	Capacity (MW)		Share (%)		
	Installed	Dependable	Installed	Dependable		
Grid Connected	27,704	24,326	93.3	94.0		
Embedded	1,993	1,551	6.7	6.0		
TOTAL	29,697	25,876	100.0	100.0		
Energy Storage System (ESS)	611	579				
Battery ESS	562	530				
Hybrid ESS	49	49				





Note:

Excluding off-grid generators

Released as of 19 November 2024

Installed Capacity - nameplate capacity; full-load continuous gross capacity of a unit under specified conditions, as calculated from the electric generator nameplate based on the rated power factor.

Dependable Capacity - maximum capacity when modified for ambient limitations for a specified period of time, such as a month or a season.

Installed and Dependable Capacity values may be updated as necessary.

For Solar Power Plants: Installed Capacity are MWP or MWDC values while Dependable Capacity are MWAC values

GRID	Capacity (MW)		Percent Share (%)	
	Installed	Dependable	Installed	Dependable
LUZON	21,223	18,559	71.5	71.7
VISAYAS	3,860	3,296	13.0	12.7
MINDANAO	4,614	4,020	15.5	15.5
TOTAL	29,697	25,876	100.0	100.0